

## HOW A CONTAINER 2023 FULL OF BICYCLES ANNUAL CHANGES LIVES REPORT

Changing the World – Two Wheels at a Time

Bicycles for Humanity

#### BICYCLES GO IN THE BOX. LIFE CHANGING OPPORTUNITIES COME OUT.

We partner with community-based organizations in Africa to open local bike shops and have shipped **20,000** bikes to date.

Founded in 2007, we are a zero overhead organization where 100% of funds raised directly benefit the cause.

We enhance rural communities by providing healthcare workers, teachers, farmers, and students access to bikes.

We create a sustainable ecosystem through employment at the community bike shop.

Profits of the bike shop are then used to fund local aid organizations and schools.

Our mission is to empower people in disadvantaged communities through transformative mobility Where mobility is an impeding factor, we improve:



access to health care, educational, and social services.



access to lifesaving retrovirals.



economic productivity in communities.



women's access to professional opportunities.

# OF BIKE SHOP STAFF ARE WOMEN

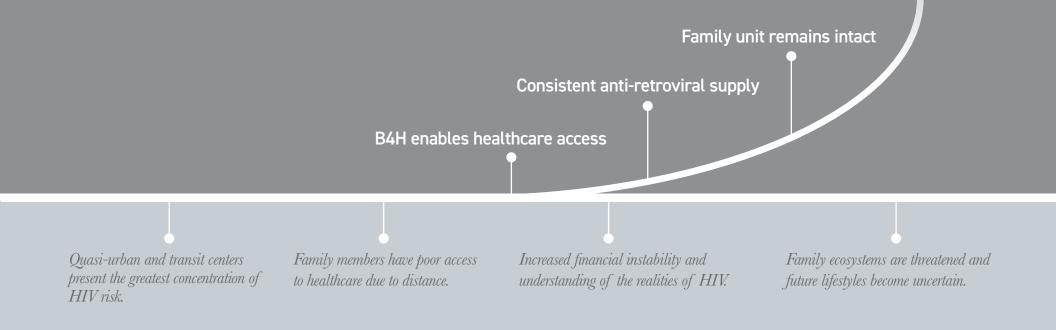
## Women with bikes overcome adversity

Women with bikes are more able to get produce, goods, and crafts to market for sale. To further encourage women's empowerment, we train women for staff and leadership positions.

#### GIRLS ARE 70% MORE LIKELY TO GO TO SCHOOL IF THE FAMILY HAS A BIKE

# BIKES Healthcare workers can travel 4X farther than they can on foot. LIVES

#### BIKE = POWER

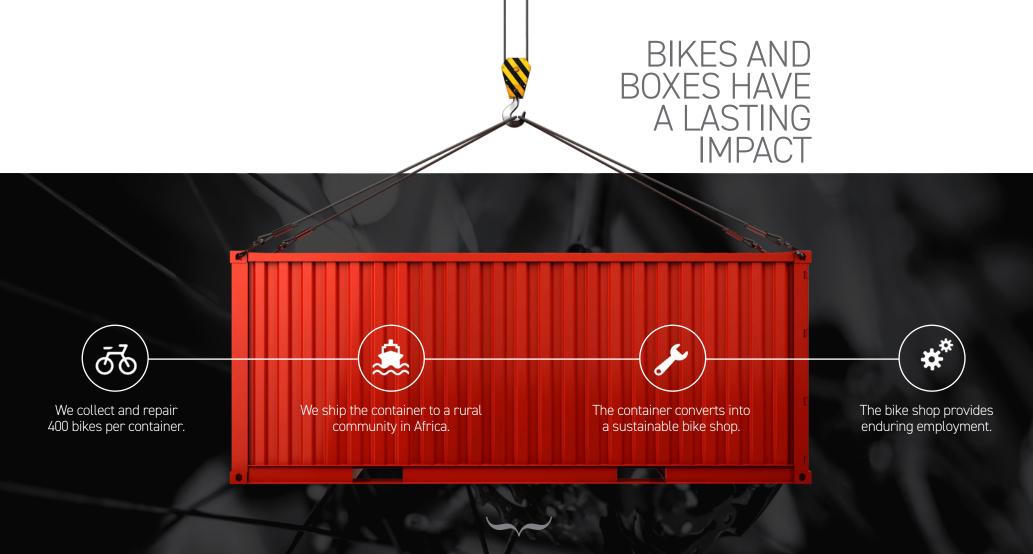


#### **KEY FACTORS FOR SUCCESS**

An aid organization committed to the bike shop Town council willing to provide land for the bike shop Community leaders willing to support the project

#### Access to Healthcare, Education, Employment

We flourish in rural communities where the lack of transportation is a major impediment to receiving healthcare, and where there is enthusiasm for our mission.



#### THE NET RESULT IS:

funding for local schools, health clinics, and infrastructure projects (through bike sales); and mobility for healthcare workers and community members seeking education and employment opportunities.

# THE BICYCLE

GIVEN TO MOBILE HEALTHCARE WORKERS

{Bike Distribution}

# SOLD TO PAY STAFF



 $|0\rangle$ 

#### TIME

The average person can walk 2.5 miles in 1 hour – this equals access to an area of approximately 20 square miles.

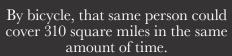


**EFFORT** 

As time increases, effort to travel

increases. Riding a bicycle requires less effort, allowing one to travel four times

the distance.





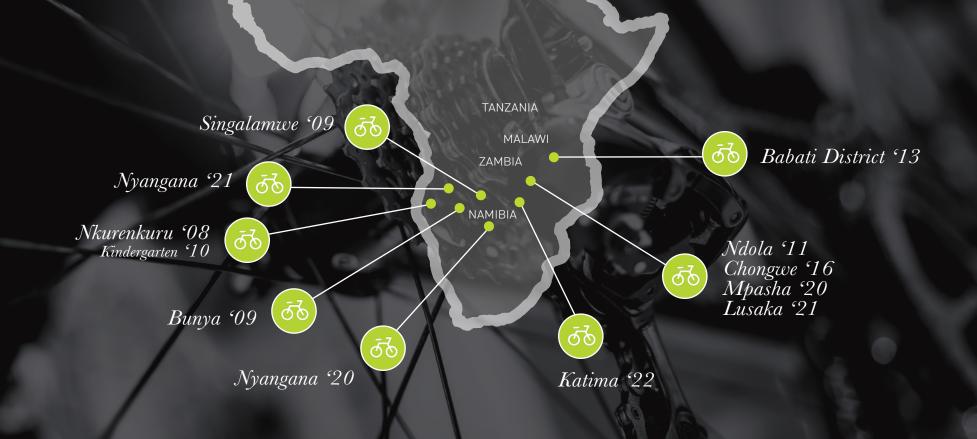
THE BICYCLE

EFFECT

Riding a bicycle increases one's capacity to carry a load by five times.



#### CURRENT LOCATIONS



## GOTHARD KAMANYA

Bike Shop Manager & Entrepreuner Nkurenkuru, Namibia The Nkurenkuru Uukumwe bike shop in Namibia represents a number of achievements for Bicycles for Humanity. As our first bike shop, originating in 2008, it was a bit of an experiment. Testing our capabilities. Gothard joined us in 2010 first as a bike mechanic and ultimately ascended to the manager in 2011. Tireless, dedicated and optimistic describes Gothard well. Aside from the bike shop success, Gothard identified a community need. Compulsory education in Namibia begins at first grade. However, just like in the US, parents of Namibia seek to give their children a head start and it is from this idea and Gothard's leadership, the Sirungu kindergarten was born.

Educating 20-30 children each session, the kindergarten has helped underprivileged children of this rural community get ahead, learning their ABC's in a safe and caring education environment with access to clean water.

Following Gothard's leadership and vision for 10 years, our collective community impact continues to thrive. Gothard Kamanya is proof positive, bicycles can change the world.





**The Katima Butterfly Bike Shop** in the far eastern reaches of the Caprivi Strip in Namibia is lead by a force of nature. We've known Jane Wachila for many years and she runs the Katima Butterfly Community Center which acts as a centerpiece of this neighborhood. Jane is a born leader with a vision to help break the cycle of poverty through education, economic growth and, positive energy.

Aside from the bike shop, there is a school educating and feeding 50 students each day. For many of these children, this may be their only meal of the day. In addition to opening a bike shop in 2021, Bicycles for Humanity supported Jane's vision to create a chicken business, a sewing operation and maybe someday a bakery.

The Butterfly bike shop proves a bike shop can translate to education, nourishment and building an economic engine which can sustain itself into the future. Social entrepreneurism hard at work under Jane's leadership. In addition to the bike shop, there is a school educating and feeding 50 students each day.

PEWell! Jos H

to III

# THE RESULT

SHO



#### The UUKUMWE Bike Shop – means "Togetherness"



# WE ARE GROWING IN 2023

#### WE WILL CONTINUE TO BE A CHANGE AGENT IN RURAL AFRICAN COMMUNITIES






Purpose built bikes for africa and ship a container of them to Namibia

BICYCLES FOR HUMANITY ANNUAL REPORT 2023

ship 2000 bikes.

# \$16000 THE TOTAL COST OF THE BIKE SHOP



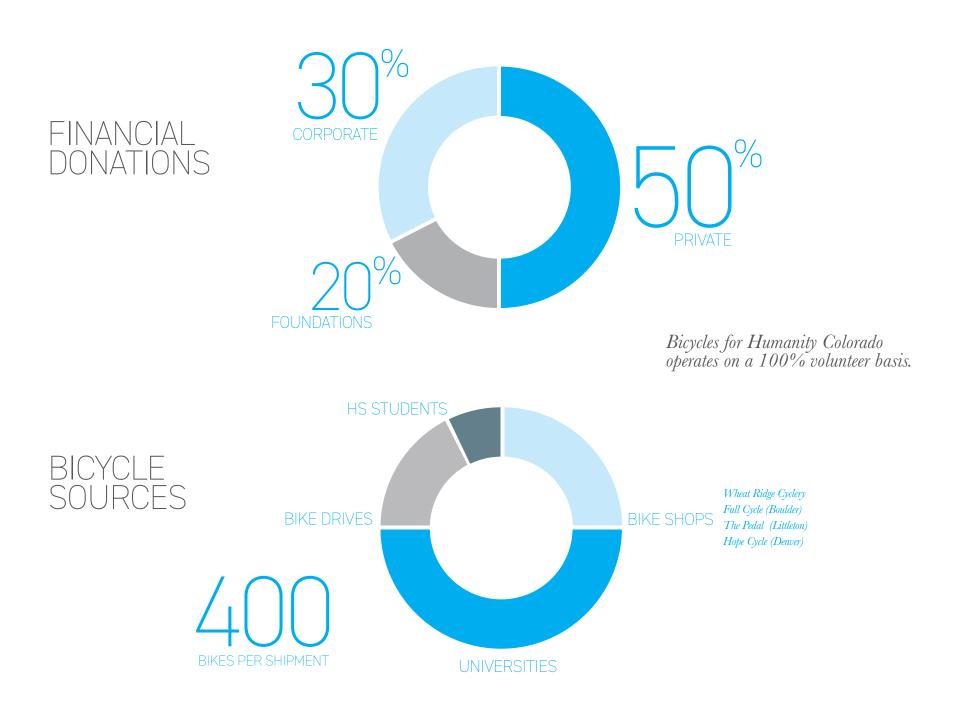


Ocean shipping to Africa

Land transport to African villages

Parts and tools for bike shop

Retrofit container to a bike shop





## FINANCIALS 5 YEAR VIEW

	2019	2020	2021	2022	2023
Contributions Corporate Giving	\$ 15,000	\$ 32,900	\$ 98,975	\$ 34,500	\$ 40,042
Galas	\$ 41,799	\$ 24,106	\$ 18,283	\$ 24,046	\$ 39,494
Partners/General	\$ 72,865	\$ 53,138	\$ 46,091	\$ 15,000	\$ 53,103
Total:	\$ 129,664	\$ 110,144	\$ 163,349	\$ 85,246	\$ 132,639
Expenses					
Program Expenses	\$ 117,265	\$ 64,483	\$ 90,355	\$ 119,404	\$ 127,158
Marketing/Fundraising Expenses	\$ 6,118	\$ 14,721	\$ 14,130	\$ 12,995	\$ 8,355
Administration Expense	\$ 6,000	\$ 6,750	\$ 8,550	\$ 6,000	\$ 2,000
Total:	\$ 129,383	\$ 85,205	\$ 111,486	\$ 138,399	\$ 147,513
Increase/(Decrease) in Net Assets	\$ 281	\$ 24,940	\$ 51,864	\$ (53,153)	\$ (14,874)

#### BOARD OF DIRECTORS & VOLUNTEERS

Joshua Pace - Founder & President Mark Piquette - Marketing Arturo Ibarra Jr. - Bike Jenga Master Austin Andres - Events Brendan Hemp - Graphics David Dombeck - Grants Cache Mundy - Digital Voice Alisha Lund - Operations Manager

### GOVERNANCE















## PARTNERS



Education First Pro Cycling University of Colorado Full Cycle The Pedal Hope Cycle Wheat Ridge Cyclery Clear Choice On Trajectory Kelly & Wolner Group Alternative Giving International

#### bicycles4humanity.org





**BICYCLES4HUMANITY.ORG** 

SEARCH BICYCLES FOR HUMANITY COLORADO



Annual Report designed and produced by Brendan Hemp www.heavylifting.design